

# **2017-18 ENROLLMENT DATA**

AN EASY WAY TO SAVE MONEY ON OUT-OF-STATE TUITION COSTS

A program of the Midwestern Higher Education Compact

# **ABOUT THE MSEP**

# WHAT IS THE MSEP?

The Midwestern Higher Education Compact (MHEC) helps improve access to postsecondary education through the Midwest Student Exchange Program (MSEP). Since 1994, the MSEP has provided more affordable opportunities for students to attend out-of-state institutions.

The MSEP serves as the Midwest's largest multi-state tuition reciprocity program. Nearly 100 colleges and universities in Illinois, Indiana, Kansas, Michigan, Minnesota, Missouri, Nebraska, North Dakota, Ohio, and Wisconsin have opened their doors to each other's citizens at more affordable rates.

Although the MHEC is composed of 12 Midwestern states, the MSEP is a voluntary program (as are all MHEC programs) and Iowa and South Dakota elected not to participate in the 2017-18 academic year.

# **HOW DOES IT WORK?**

Through the MSEP, public institutions agree to charge students no more than 150% of the in-state resident tuition rate and private institutions offer a 10% reduction on their tuition rates. Institutions may limit MSEP to specific programs or degree levels. You must enroll as a non-resident student at a participating MSEP campus to receive the discount. Actual savings through the program will vary from institution to institution depending upon the tuition rates. The average savings per student in 2017-2018 was **\$6,609**.



# MIDWEST STUDENT EXCHANGE PROGRAM COUNCIL (MSEP)

# **Malinda Aiello**

Assistant Director for Academic Affairs Illinois Board of Higher Education, IL

## **Aimee Arnold**

Director, Budget and Planning University of Wisconsin System, WI

# **Max Fridell**

Director of Academic Affairs Kansas Board of Regents, KS

# **Daniel Hurley**

CEO

Michigan Association of State Universities, MI

# Kadi Lukesh

Office Manager, Budget Coordinator, Bookkeeper Coordinating Commission for Postsecondary Education, NE

## **Stephanie McCann**

Associate Vice Chancellor Program Development & Approval Ohio Depatment of Higher Education, OH

# **Ross Miller**

Director of State Authorization Indiana Commission for Higher Education, IN

## Jodi Rouland

Program Assistant-State Financial Aid Minnesota Office of Higher Education, MN

## **Karen Showers**

Education Director-Counseling & Student Support Wisconsin Technical College System, WI

#### **Leroy Wade**

Deputy Commissioner Missouri Department of Education, MO

# Brenda Zastoupil

Director of Financial Aid North Dakota University System, ND

# MIDWESTERN HIGHER EDUCATION COMPACT

105 Fifth Avenue South, Suite 450 Minneapolis, MN 55401 (612) 677-2777 office (612) 767-3353 fax MHEC.ORG

**E-MAIL**: msep@mhec.org **WEB**: www.mhec.org



© 2018. All Rights Reserved.

# **ENROLLMENT STATISTICS**

# **MSEP ENROLLMENT**

by students' home state of residence

STATE	Enrollment	Difference from 2016-17
Illinois	7,658	+1,171
Indiana	306	+48
Kansas	735	+89
Michigan	939	+120
Minnesota	1,431	+296
Missouri	881	+195
Nebraska	881	+46
North Dakota	90	+19
Ohio	113	N/A
Wisconsin	729	+65
TOTAL	13,763	+2,049



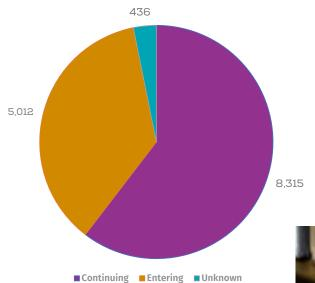
# **MSEP MIGRATION**

STATE	IMPORT/EXPORT RATIO*	NET IN MIGRATION	IN MIGRATION	OUT MIGRATION
Illinois	0	-7,658	0	7,658
Indiana	5.353	1,332	1,638	306
Kansas	2.105	812	1,547	735
Michigan	0.470	-498	441	939
Minnesota	0.214	-1,125	306	1,431
Missouri	3.445	2,154	3,035	881
Nebraska	1.148	130	1,011	881
North Dakota	19.322	1,649	1,739	90
Ohio	0	-113	0	113
Wisconsin	5.550	3,317	4,046	729

<sup>\*&</sup>lt;1 = Exporter >1 = Importer

# STUDENT CHARACTERISTICS

# STUDENT ENROLLMENT STATUS



# STUDENT GRADUATION STATUS

WILL STUDENT GRADUATE THIS YEAR?	COUNT OF STUDENTS
Yes	1,031
No	10,221
Unknown	2,511
TOTAL	13,763

"MSEP has made it possible for me to attend a university that caters to my major of choice. The state I'm from does not offer the major I'm pursuing. (Without MSEP) I would not be able to afford college."

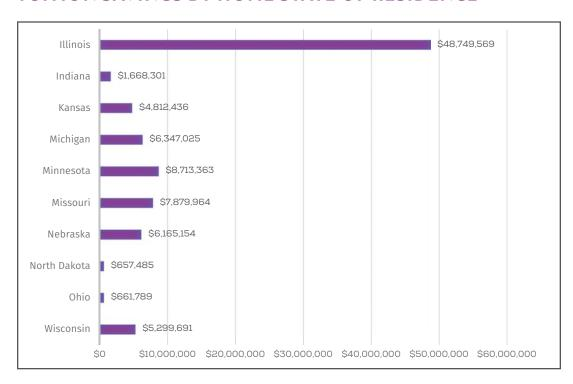
# **AMANDA**

Nebraska resident attending Wichita State University

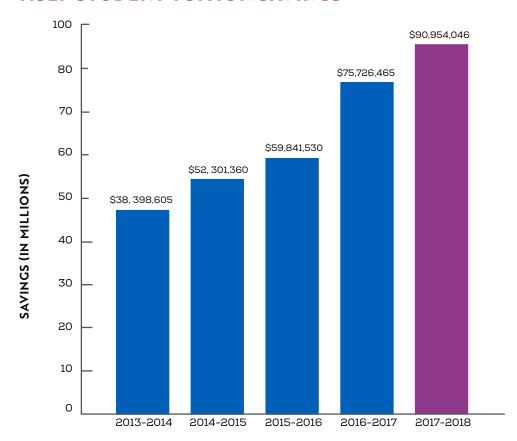


# **TUITION SAVINGS**

# TUITION SAVINGS BY HOME STATE OF RESIDENCE



# **MSEP STUDENT TUITION SAVINGS**



# **DETAILED MSEP ENROLLMENT** by home state of residence

Ball State University	Grand Total           32         758           13         1           58         69           43         441           1         7           3         34           25         119           2         20           74         4           4         33           4         154           10         432           4         246           14         2           2         71           5         95           1         199           7         17           25         684
Bismarck State College	13 1 58 69 43 441 1 7 3 34 25 119 2 37 2 20 74 4 33 4 154 10 34 432 1 1 4 246 14 2 2 71 5 95 1 199 7 17
Columbia College	1 58 69 43 441 1 7 3 34 25 119 2 37 2 20 74 4 33 4 154 10 34 432 1 1 4 246 14 2 2 71 5 95 1 199 7 17
Emporia State University	69 43 441 1 7 3 34 25 119 2 37 2 20 74 4 33 4 154 10 34 432 1 4 246 14 2 2 71 5 95 1 199 7 17
Ferris State University	43 441 1 7 3 34 25 119 2 37 2 20 74 4 33 4 154 10 34 432 1 4 246 14 2 2 71 5 95 1 199 7 17
Fort Hays State University	1 7 3 34 25 119 2 37 2 20 74 4 33 4 154 10 34 432 1 4 246 14 2 2 71 5 95 1 199 7 17
Harris-Stowe State University	3 34 25 119 2 37 2 20 74 4 33 4 154 10 34 432 4 246 14 2 2 71 5 95 1 199 7 17
Indiana State University  Indiana University East  Indiana University Kokomo  Italiana University Kokomo  Italiana University Northwest  Italiana University Northwest  Italiana University Northwest  Italiana University Northwest  Italiana University Southeast  Italiana University Southeast South	25 119 22 37 22 20 74 4 33 4 154 10 34 432 1 4 246 14 2 2 71 5 95 1 199 7 17
Indiana University East 10 1 5 2 11 1 1 1 1 1 1 1 1 1 1 1 1 1 1 1	2 37 2 20 74 4 33 4 154 10 34 432 1 4 246 14 2 2 71 5 95 1 199 7 17
Indiana University Kokomo 13	2 20 74 4 33 4 154 10 34 432 1 4 246 14 2 2 71 5 95 1 199 7 17
Indiana University Northwest	74 4 33 4 154 10 34 432 1 4 246 14 2 2 71 5 95 1 199 7 17
Indiana University Purdue University Fort Wayne         16         13           Indiana University South Bend         33         112         1         4           Indiana University Southeast         4         1         1         1         3           Indiana University Southeast         4         1         1         1         1         3           Indiana University Purdue University         268         12         68         6         36         5         3           Indiana University Purdue University         268         12         68         6         36         5         3           Viscouri Souther College         2         1         2         8         11         87         63         1         8           Lake Superior College         2         1         <	4 33 4 154 10 34 432 1 4 246 14 2 2 71 5 95 1 199 7 17
Indiana University South Bend         33         112         1         4           Indiana University Southeast         4         1         1         1         1         3           Indiana University Purdue University Indianapolis         268         12         68         6         36         5         3           Ivy Tech Community College         1         1         1         1         1         8           Kansas State University         57         7         8         11         87         63         1         8           Lake Superior College         2         11         1         1         1         1         1         1         1         1         1         8         1         <	4 154 10 34 432 1 4 246 14 2 2 71 5 95 1 199 7 17
Indiana University Southeast         4         1         1         1         1         3           Indiana University-Purdue University Indianapolis         268         12         68         6         36         5         3           Ivy Tech Community College         1         1         57         7         8         11         87         63         1         8           Lake Superior College         2         11         1         1         1         1         8           Lindenwood University         66         3         2         11         1         1         1         8           Mayville State University         68         3         2         4         66         2         5         4         5         7         4         66         2         5         4         6         2         5         4         6         2         5         4         6         2         5         4         4         15         31         3         4         66         2         5         3         4         66         2         5         3         4         15         31         3         2         1         1	10 34 432 1 4 246 14 2 2 71 5 95 1 199 7 17
Indiana University - Purdue University   Indianapolis   Indianap	1 4 246 14 2 2 71 5 95 1 199 7 17
Indianapolis   12	1 4 246 14 2 2 71 5 95 1 199 7 17
Kansas State University 57 7 8 11 87 63 1 8 Lake Superior College 2 11 1 1 Lindenwood University Maryville University 66 3 2 Mayville State University 8 2 3 4 66 2 5 Minnesota State University 469 7 137 5 10 29 2 Missouri State University 469 7 137 5 10 29 2 Missouri State University 469 7 137 5 10 29 2 Missouri State University 8 1 1 3 1 3 1 3 Missouri Western State University 1 1 3 1 3 1 3 Missouri Western State University 1 1 1 3 1 3 1 2 1 3 Missouri Western State University 1 1 1 3 1 3 1 2 1 3 Missouri Western State University 1 1 1 3 1 3 1 1 1 3 1 1 1 1 3 Missouri Western State University 1 1 1 1 1 1 1 1 1 1 1 1 1 1 1 1 1 1 1	4 246 14 2 2 71 5 95 1 199 7 17
Kansas State University       57       7       8       11       87       63       1       8         Lake Superior College       2       11       1	14 2 2 71 5 95 1 199 7 17
Lindenwood University  Maryville University  66 3 2  Mayville State University  8 2 3 4 66 2 5  Minnesota State University Mankato  107 16 11 14 4 15 31  Missouri Southern State University  2 1 7  Missouri State University  469 7 137 5 10 29 2  Missouri State University-West Plains  2 1 1 3 1 3 1 3  Missouri State University  North Dakota State University  1 1  North Dakota State College of Science  3 12 13 22 15 328 22 18  Northwest Missouri State University  28 1 90 3 4 419 2  Pine Technical and Community College  Pittsburg State University  8 2 2 1 1 8  Southeast Missouri State University  8 2 2 1 1 8  Southeast Missouri State University  518 5 2 1 2 1 8  St. Cloud State University  20 3 2 4 3 6  St. Louis Community College  279 2 5 5 2 1  Truman State University  376 6 64 4 16 31  University of Kansas  284 10 14 118 318 110 4	2 2 71 5 95 1 199 7 17
Lindenwood University	71 5 95 1 199 7 17
Maryville University       66       3       2         Mayville State University       8       2       3       4       66       2       5         Minnesota State University Mankato       107       16       11       14       4       15       31         Missouri State University       2       1       7       7       7       7         Missouri State University       469       7       137       5       10       29       2         Missouri State University-West Plains       2       1       1       3       1       29       2         Missouri State University       1       1       3       1       3       4       419       2       2       18       3       3       4       419       2       2       1       1       8       2       1       1       8       2       1       1       8       2       1	5 95 1 199 7 17
Mayville State University       8       2       3       4       66       2       5         Minnesota State University Mankato       107       16       11       14       4       15       31         Missouri State University       2       1       7       7       7         Missouri State University       469       7       137       5       10       29       2         Missouri State University-West Plains       2       1       1       3       1       3       3         Missouri State University       1       1       3       1       5       3       3         North Dakota State College of Science       3       156       3       4       419       2       18       3       1       1       8       2       18       1       90       3       4       419       2       2       1       1       8       2       1       1       8       2       1       1       8       2	1 199 7 17
Minnesota State University Mankato       107       16       11       14       4       15       31         Missouri Southern State University       2       1       7         Missouri State University       469       7       137       5       10       29       2         Missouri State University-West Plains       2       1       1       3       1       3       3         Missouri Western State University       1       1       3       1       5       3       3         North Dakota State College of Science       3       156       3       3       3       3       4       419       2         North Dakota State University       51       13       22       15       328       22       18         Northwest Missouri State University       28       1       90       3       4       419       2         Pittsburg State University       8       2       2       1       1       8         Southeast Missouri State University       518       5       2       1       2       1       2         St. Cloud State University       20       3       2       4       3       6         St. Lo	7 17
Missouri Southern State University       2       1       7         Missouri State University       469       7       137       5       10       29       2         Missouri State University-West Plains       2       1       1       3       1       3         Missouri Western State University       1       1       3       1       3         North Dakota State College of Science       3       156       3       3         North Dakota State University       51       13       22       15       328       22       18         Northwest Missouri State University       28       1       90       3       4       419       2         Pittsburg State University       8       2       2       1       1       8         Southeast Missouri State University       518       5       2       1       2       1       8         St. Cloud State University       20       3       2       4       3       6         St. Louis Community College       279       2       5       5       2       1         Truman State University       376       6       64       4       16       31         Universi	
Missouri State University       469       7       137       5       10       29       2         Missouri State University-West Plains       2       1       1       3       1       3         Missouri Western State University       1       1       3       1       3         North Dakota State College of Science       3       156       3         North Dakota State University       51       13       22       15       328       22       18         Northwest Missouri State University       28       1       90       3       4       419       2         Pine Technical and Community College       2       2       1       1       8         Pittsburg State University       8       2       2       1       1       8         Southeast Missouri State University       518       5       2       1       2       1       2       1       2         St. Cloud State University       20       3       2       4       3       6         St. Louis Community College       279       2       5       5       2       1         Truman State University       376       6       64       4       16	5 604
Missouri State University-West Plains       2       1       1       3       1       3         Missouri Western State University       1	20 004
Missouri Western State University       1         North Dakota State College of Science       3       156       3         North Dakota State University       51       13       22       15       328       22       18         Northwest Missouri State University       28       1       90       3       4       419       2         Pine Technical and Community College       2       2       1       1       8         Pittsburg State University       8       2       2       1       1       8         Southeast Missouri State University       518       5       2       1       2       1       8         St. Cloud State University       20       3       2       4       3       6         St. Louis Community College       279       2       5       5       2       1         Truman State University       376       6       64       4       16       31         University of Kansas       284       10       14       118       318       110       4	3 14
North Dakota State College of Science         3         156         3           North Dakota State University         51         13         22         15         328         22         18           Northwest Missouri State University         28         1         90         3         4         419         2           Pine Technical and Community College         2         2         1         1         8           Pittsburg State University         8         2         2         1         1         8           Southeast Missouri State University         518         5         2         1         2         1         2           St. Cloud State University         20         3         2         4         3         6           St. Louis Community College         279         2         5         5         2         1           Truman State University         376         6         64         4         16         31           University of Kansas         284         10         14         118         318         110         4	1
North Dakota State University         51         13         22         15         328         22         18           Northwest Missouri State University         28         1         90         3         4         419         2           Pine Technical and Community College         2         2         1         1         8           Pittsburg State University         8         2         2         1         1         8           Southeast Missouri State University         518         5         2         1         2         1         2         1         2           St. Cloud State University         20         3         2         4         3         6           St. Louis Community College         279         2         5         5         2         1           Truman State University         376         6         64         4         16         31           University of Kansas         284         10         14         118         318         110         4	30 192
Northwest Missouri State University         28         1         90         3         4         419         2           Pine Technical and Community College         2         2         1         1         8           Pittsburg State University         8         2         2         1         1         8           Southeast Missouri State University         518         5         2         1         2         1         2           St. Cloud State University         20         3         2         4         3         6           St. Louis Community College         279         2         5         5         2         1           Truman State University         376         6         64         4         16         31           University of Kansas         284         10         14         118         318         110         4	59 628
Pine Technical and Community College       2         Pittsburg State University       8       2       2       1       1       8         Southeast Missouri State University       518       5       2       1       2       1       2       1       2         St. Cloud State University       20       3       2       4       3       6         St. Louis Community College       279       2       5       5       2       1         Truman State University       376       6       64       4       16       31         University of Kansas       284       10       14       118       318       110       4	6 553
Pittsburg State University       8       2       2       1       1       8         Southeast Missouri State University       518       5       2       1       2       1       2         St. Cloud State University       20       3       2       4       3       6         St. Louis Community College       279       2       5       5       2       1         Truman State University       376       6       64       4       16       31         University of Kansas       284       10       14       118       318       110       4	2
Southeast Missouri State University       518       5       2       1       2       1       2         St. Cloud State University       20       3       2       4       3       6         St. Louis Community College       279       2       5       5       2       1         Truman State University       376       6       64       4       16       31         University of Kansas       284       10       14       118       318       110       4	22
St. Cloud State University       20       3       2       4       3       6         St. Louis Community College       279       2       5       5       2       1         Truman State University       376       6       64       4       16       31         University of Kansas       284       10       14       118       318       110       4	10 541
St. Louis Community College     279     2     5     5     2     1       Truman State University     376     6     64     4     16     31       University of Kansas     284     10     14     118     318     110     4	38
Truman State University     376     6     64     4     16     31       University of Kansas     284     10     14     118     318     110     4	3 297
University of Kansas 284 10 14 118 318 110 4	19 516
	32 890
	53
University of Missouri - Kansas City 60 5 44 9 12 39 1	15 185
University of Missouri-St. Louis 7 5 3 3 4 2	2 26
University of Nebraska - Omaha 59 7 109 13 219 54 10	15 486
University of Nebraska-Kearney 5 1 16 3 15 1	3 44
University of Nebraska-Lincoln 124 4 115 17 91 56 19	31 457
University of North Dakota 122 28 27 59 302 49 32 1	80 800
University of Notiti Dakota 170 1 3 21 8 3 3	209
University of Wisconsin-Green Bay 117 11 2 108 8 1 1	248
University of Wisconsin-La Crosse 41 2 3 2	48
University of Wisconsin-Marinette 9	9
University of Wisconsin-Mailmette  University of Wisconsin-Milwaukee 1436 24 7 46 6 20 9 4 7	1559
University of Wisconsin-Oshkosh 494 2 1 55 4 3	559
University of Wisconsin-Parkside 562 16 2 13 1	594
University of Wisconsin-Raisside  45 2 14 2 2 4	69
University of Wisconsin-Rock County 14	14
University of Wisconsin-Rock County  412 12 4 61 8 3 5 1	506
University of Wisconsin-Stout 176 8 5 30 5 1 6	231
Valley City State University 3 2 2	4 11
Wayne State College 7 3 3 6	5 24
Webster University 166 14 16 9 7 2	7 221
Wichita State University 34 4 5 13 33 25 4	
Grand Total 7,658 306 735 939 1,431 881 881 90 113	.0 128

# **DEGREE PROGRAM PARTICIPATION**

DEGREE PROGRAM	COUNT OF STUDENTS
Business, Management, Marketing, and Related Support Services	2,138
Health Professions and Related Programs	1,595
Liberal Arts and Sciences, General Studies and Humanities	1,193
Education	845
Biological and Biomedical Sciences	792
Visual and Performing Arts	776
Engineering	720
Communication, Journalism, and Related Programs	619
Psychology	571
Parks, Recreation, Leisure, and Fitness Studies	484
Social Sciences	367
Agriculture	338
Undecided	318
Computer and Information Sciences and Support Services	317
Natural Resources and Conservation	312
Homeland Security, Law Enforcement, Firefighting and Related Protective Services	301
Multidisciplinary Studies	261
Physical Sciences	243
Engineering Technologies and Engineering Related Fields	200
Public Administration and Social Service Professions	179
Architecture and Related Services	174
Transportation and Materials Moving	149
English Language and Literature/Letters	146
Family and Consumer Sciences/Human Sciences	143
Mathematics and Statistics	123
History	99
Foreign Languages, Literatures, and Linguistics	64
Communications Technologies/Technicians and Support Services	55
Legal Professions and Studies	48
Personal and Culinary Services	46
Library Science	38
Mechanic and Repair Technologies/Technicians	35
Precision Production	22
Philosophy and Religious Studies	19
Area, Ethnic, Cultural, Gender, and Group Studies	12
Science Technologies/Technicians	9
Construction Trades	8
Military Technologies and Applied Sciences	4
TOTAL	13,763

# PARTICIPATING MSEP **INSTITUTIONS 2017-18**

#### **ILLINOIS**

Greenville College

#### **INDIANA**

**Ball State University** Indiana State University Indiana University East Indiana University Fort Wayne Indiana University Kokomo Indiana University Northwest Indiana University Southeast Indiana University South Bend Indiana University - Purdue University Columbus Indiana University - Purdue University Indianapolis Ivy Tech Community College

#### **KANSAS**

**Emporia State University** Fort Hays State University Kansas State University Pittsburg State University University of Kansas Wichita State University

## **MICHIGAN**

Ferris State University

## **MINNESOTA**

Anoka Technical College Fond du Lac Tribal and Community College Lake Superior College Metropolitan State University Minnesota State University, Mankato Pine Technical and Community College St. Cloud State University University of Minnesota - Duluth University of Minnesota - Morris

#### **MISSOURI**

Central Methodist University

Columbia College Crowder College Culver-Stockton College East Central College Harris-Stowe State University Jefferson College Lincoln University Lindenwood University Maryville University of St. Louis Metropolitan Community College - Blue River Metropolitan Community College - Business and Technology Metropolitan Community College - Longview Metropolitan Community College - Maple Woods Metropolitan Community College - Penn Valley Mineral Area College Missouri Southern State University Missouri State University Missouri State University - West Plains Missouri Valley College Missouri Western State University North Central Missouri College Northwest Missouri State University Ozarks Technical Community College Saint Louis University Southeast Missouri State University St. Charles Community College St. Louis Community College State Fair Community College Stephens College Truman State University University of Central Missouri University of Missouri - Kansas City University of Missouri - St. Louis Webster University Westminster College

#### **NEBRASKA**

Central Community College - Grand Island, Hastings, and Columbus Chadron State College University of Nebraska - Lincoln University of Nebraska at Kearney University of Nebraska at Omaha University of Nebraska Medical Center Wayne State College

## **NORTH DAKOTA**

Bismarck State College Mayville State University North Dakota State College of Science North Dakota State University University of North Dakota Valley City State University

#### OHIO

Shawnee State University University of Akron University of Rio Grande

# **WISCONSIN**

Blackhawk Technical College Fox Valley Technical College Lakeshore Technical College Mid-State Technical College Southwest Wisconsin Technical College University of Wisconsin - Eau Claire University of Wisconsin - Green Bay University of Wisconsin - La Crosse University of Wisconsin - Marinette University of Wisconsin - Milwaukee University of Wisconsin - Oshkosh University of Wisconsin - Parkside University of Wisconsin - River Falls University of Wisconsin - Rock County University of Wisconsin - Stevens Point University of Wisconsin - Stout University of Wisconsin - Superior Western Technical College Wisconsin Indianhead Technical College















William Jewell College

William Woods University















