2022-23 MSEP Data Report

Midwest Student Exchange Program (MSEP)



ABOUT THE MSEP

INTRODUCTION

The Midwestern Higher Education Compact (MHEC) helps improve access to postsecondary education through the Midwest Student Exchange Program (MSEP). Since 1994, the MSEP has provided more affordable opportunities for students to attend outof-state institutions. The MSEP serves as the Midwest's largest multi-state tuition reciprocity program. Over 70 colleges and universities in Indiana, Kansas, Minnesota, Missouri, Nebraska, North Dakota, Ohio, and Wisconsin have opened their doors to each other's citizens at more affordable rates for undergraduates and some graduate students. Although the MHEC is composed of 12 Midwestern states, the MSEP is a voluntary program (as are all MHEC programs) with Illinois, Iowa, Michigan, and South Dakota electing not to participate in the 2023 fiscal year.

This report shares data on the impact of MSEP on students and institutions, including student cost savings, enrollment by institution and by state, and degree program participation.

HOW DOES IT WORK?

MHEC makes it easy for counselors, parents and students to find information about institutions participating in the MSEP by using the online search tool at https://msep.mhec.org. Through the program, public institutions agree to charge students no more than 150% of the in-state resident tuition rate and private institutions offer a 10% reduction on their tuition rates. Institutions may limit MSEP to specific programs or degree

levels. Students must enroll as a non-resident student at a participating MSEP campus to receive the discount. Actual savings through the program will vary from institution to institution depending upon the tuition rates.

TOTAL SAVINGS FOR FY23

\$43,891,702

FY23 MSEP SAVINGS AVERAGE

Overall	\$7,531
Community College	\$1,457
University	\$8,053

MSEP ENROLLMENT STATISTICS

MSEP ENROLLMENT

by students' home state of residence

STATE	Enrollment	Difference
	FY23	from FY22
Illinois	3,087	-1,615
Indiana	128	-31
Kansas	371	-13
Michigan	207	-410
Minnesota	459	45
Missouri	480	-108
Nebraska	526	-128
North Dakota	64	-9
Ohio	288	-40
Wisconsin	218	26
Total	5,828	-2,283

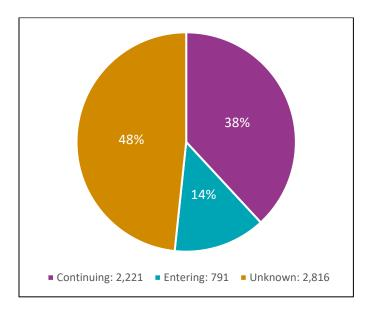
MSEP MIGRATION

STATE	IN MIGRATION	OUT MIGRATION
Illinois	0	3,087
Indiana	895	128
Kansas	576	371
Michigan	0	207
Minnesota	124	459
Missouri	1,032	480
Nebraska	323	526
North Dakota	63	64
Ohio	0	288
Wisconsin	2,815	218

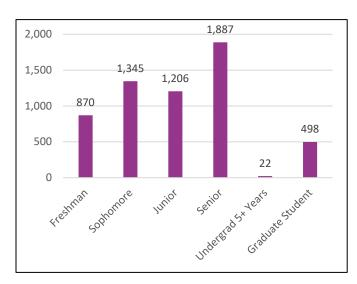
FY23 MSEP ENROLLMENT

Overall	5,828
Community College	461
University	5,367

MSEP ENROLLMENT STATUS

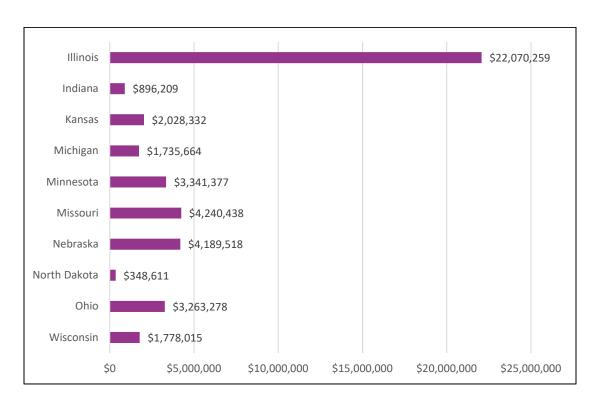


MSEP STUDENT STANDING

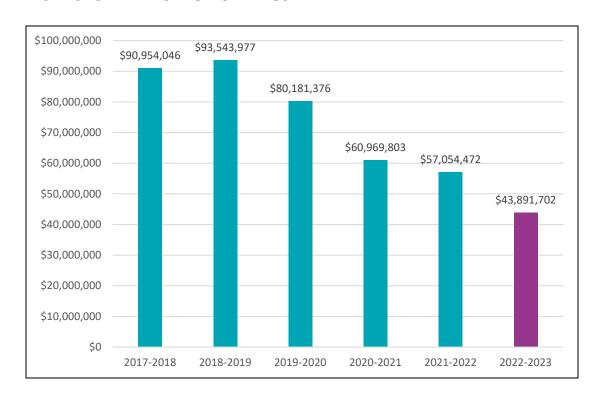


MSEP TUITION SAVINGS

MSEP TUITION SAVINGS BY HOME STATE OF RESIDENCE*



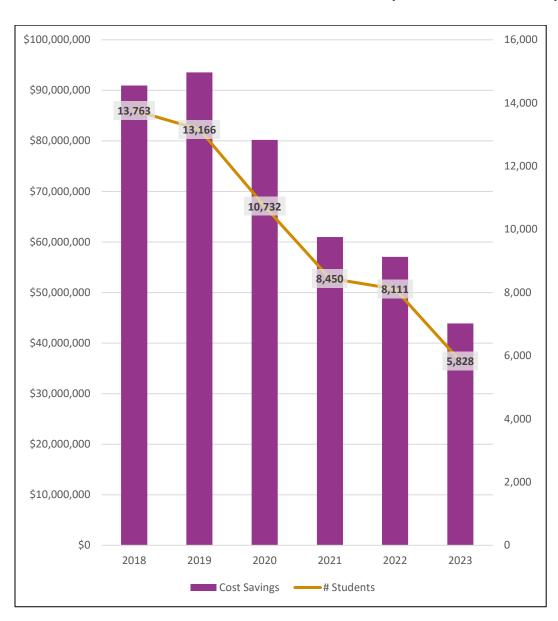
MSEP STUDENT TUITION SAVINGS BY YEAR*



^{*}Tables reflect aggregate savings.

DETAILED MSEP ENROLLMENT – OVERALL PROGRAM

MSEP ENROLLMENT AND COST SAVING TRENDS (OVERALL PROGRAM)*



^{*}Data as reported by participating institutions

DETAILED MSEP ENROLLMENT

by home state of residence

Land to the sale of	1111	ludious.		Bai dai ann	D.C	. Daine and	Nahwasha	North	Ob:	Winner	Grand
Institution	Illinois	Indiana	Kansas	Michigan	Minnesota	Missouri	Nebraska	Dakota	Ohio	Wisconsin	Total
Ball State University	4		1	2	1	3			15	3	29
Central Community College	1		9		1	1					12
Columbia College	5			1					1		7
Dakota College at Bottineau						1	1			3	5
Dickinson State University					4		4				8
Emporia State University	4			1				1		2	8
Fort Hays State University		1			2				1	1	5
Indiana State University			4	27	10	59	2		1	20	123
Indiana University Fort Wayne	2			1					3		6
Indiana University Kokomo						2			6	4	12
Indiana University Northwest					1	1			1		3
Indiana University Purdue University - Columbus	1				1				1	1	4
Indiana University Purdue University - Indianapolis	261		14	34	23	59	7	2	127	54	581
Indiana University South Bend						2		1	13	5	21
Indiana University Southeast			1						8	2	11
Kansas State University	81	10	4	1	27	124	142	3	13	18	423
Mayville State University	1			1	21		1	1		5	30
Metropolitan Community College			85			2					87
Minnesota State University - Mankato	21	2	2			6	7	2	1		41
Minnesota State University Moorhead	4	4	3			1	4		1		17
Missouri Southern State University		4		3	5				3	4	19
Missouri Western State		1			6				1	2	10
University Northwest Missouri State University	22	1	151		2	2	321	1		5	505
Purdue University Fort Wayne	45	12		19	3	2			19	5	105
St. Cloud State University		1	1			2	4				8
St. Louis Community College	343	4	2		1		3			4	357
Truman State University	32	1	7		1		4			2	47
University of Kansas	22	1			10	50	17	1	1	1	103
University of Minnesota - Morris	3	1	1			3	4				12
University of Minnesota Duluth	27	2	3	4		4	4		2		46
University of Nebraska at Kearney			1	1					1		3
University of Nebraska at Omaha	19	4	55		89	70		19	5	46	307
University of Wisconsin – Eau Claire	135	7	2	8		3		3	1		159
University of Wisconsin – Green Bay	46	8	3	31	1	7		3	11		110
University of Wisconsin – La Crosse	32	1	1	2		4		3	1		44
University of Wisconsin – Milwaukee	1,175	37	11	25	222	39		4	26	1	1,540
University of Wisconsin – Oshkosh	335	4	1	12	1	1				5	359
University of Wisconsin – Parkside	27										27

University of Wisconsin – River Falls		5	2			4		9	5		25
University of Wisconsin – Stevens Point	242	7	5	22	1	12		3	5	2	299
University of Wisconsin – Stout	117	6	1	10	1	11		8	6	2	162
University of Wisconsin – Whitewater	80	2	1			4			2	1	90
Valley City State University					15	1	1		1	2	20
Wayne State College					1						1
Wichita State University		2		2	9				6	18	37
Grand Total	3,087	128	371	207	459	480	526	64	288	218	5,828

^{*}Data as reported by participating institutions

MSEP DEGREE PROGRAM PARTICIPATION – OVERALL

Degree Program	# of Students
Business, Management, Marketing, and Related Support Services	825
Health Professions and Related Programs	672
Education	477
Liberal Arts and Sciences, General Studies and Humanities	477
Visual and Performing Arts	365
Psychology	333
Engineering	300
Biological and Biomedical Sciences	295
Communication, Journalism, and Related Programs	189
Natural Resources and Conservation	183
Agricultural/Animal/Plant/Veterinary Science and Related Fields	170
Parks, Recreation, Leisure, Fitness, and Kinesiology	168
Computer And Information Sciences and Support Services	167
Social Sciences	163
Homeland Security, Law Enforcement, Firefighting and Related Protective Services	142
Architecture and Related Services	140
Public Administration and Social Service Professions	109
Multi/Interdisciplinary Studies	103
English Language and Literature/Letters	82
Physical Sciences	68
Library Science	61
Engineering/Engineering-Related Technologies/Technicians	57
Mathematics and Statistics	49
Legal Professions and Studies	46
Transportation and Materials Moving	42
History	35
Foreign Languages, Literatures, and Linguistics	26
Family and Consumer Sciences/Human Sciences	21
Culinary, Entertainment, and Personal Services	12
Philosophy and Religious Studies	10
Science Technologies/Technicians	9
Communications Technologies/Technicians and Support Services	8
Mechanic and Repair Technologies/Technicians	7
Area, Ethnic, Cultural, Gender, and Group Studies	6
Undecided/Unknown	4
Precision Production	3
Military Technologies and Applied Sciences	1

^{*}Data as reported by participating institutions

MSEP DEGREE PROGRAM PARTICIPATION – OVERALL

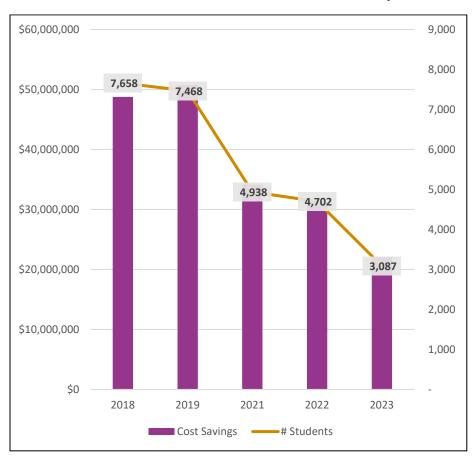
Leisure and Recreational Activities	1
Personal Awareness and Self-Improvement	1
Construction Trades	1

DEGREE PROGRAM PARTICIPATION AND TUITION SAVINGS – ILLINOIS RESIDENTS

TOP TEN PROGRAMS OF STUDY (ILLINOIS RESIDENTS)

Degree Program	# of Students
Business, Management, Marketing, and Related Support Services	433
Health Professions and Related Programs	413
Liberal Arts and Sciences, General Studies and Humanities	291
Education	231
Visual And Performing Arts	212
Psychology	186
Engineering	145
Biological and Biomedical Sciences	139
Natural Resources and Conservation	128
Communication, Journalism, and Related Programs	103

MSEP ENROLLMENT AND COST SAVING TRENDS (ILLINOIS RESIDENTS)*



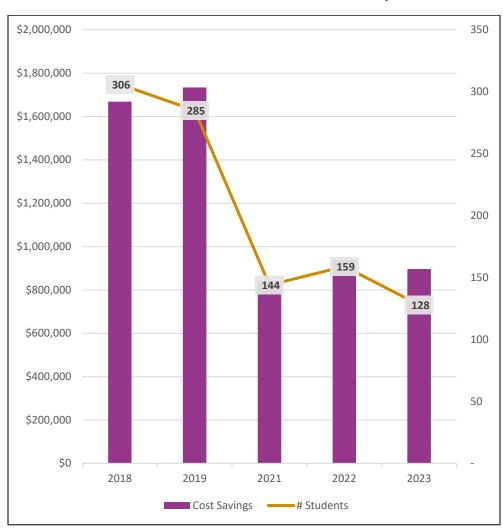
^{*}Data as reported by participating institutions.

DEGREE PROGRAM PARTICIPATION AND TUITION SAVINGS – INDIANA RESIDENTS

TOP SIX PROGRAMS OF STUDY (INDIANA RESIDENTS)

Degree Program	# of students
Visual And Performing Arts	15
Business, Management, Marketing, and Related Support Services	14
Agricultural/Animal/Plant/Veterinary Science and Related Fields	10
Health Professions and Related Programs	9
Liberal Arts and Sciences, General Studies and Humanities	8
Biological and Biomedical Sciences	8

MSEP ENROLLMENT AND COST SAVING TRENDS (INDIANA RESIDENTS)*



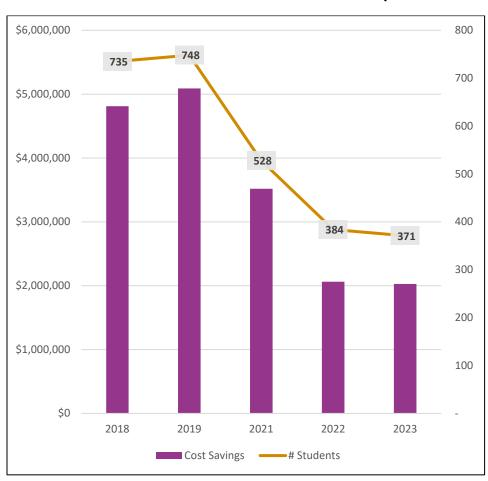
^{*}Data as reported by participating institutions.

DEGREE PROGRAM PARTICIPATION AND TUITION SAVINGS – KANSAS RESIDENTS

TOP TEN PROGRAMS OF STUDY (KANSAS RESIDENTS)

Degree Program	# of students
Health Professions and Related Programs	48
Business, Management, Marketing, and Related Support Services	46
Liberal Arts and Sciences, General Studies and Humanities	45
Education	43
Biological and Biomedical Sciences	21
Agricultural/Animal/Plant/Veterinary Science and Related Fields	19
Psychology	19
Computer And Information Sciences and Support Services	16
Engineering/Engineering-Related Technologies/Technicians	13
Social Sciences	13

MSEP ENROLLMENT AND COST SAVING TRENDS (KANSAS RESIDENTS)*



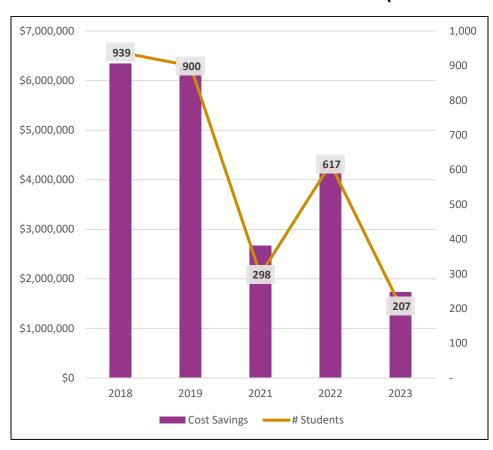
^{*}Data as reported by participating institutions.

DEGREE PROGRAM PARTICIPATION AND TUITION SAVINGS – MICHIGAN RESIDENTS

TOP SIX PROGRAMS OF STUDY (MICHIGAN RESIDENTS)

Degree Program	# of students
Health Professions and Related Programs	33
Business, Management, Marketing, and Related Support Services	31
Natural Resources and Conservation	14
Education	14
Biological and Biomedical Sciences	13
Psychology	13

MSEP ENROLLMENT AND COST SAVING TRENDS (MICHIGAN RESIDENTS)*



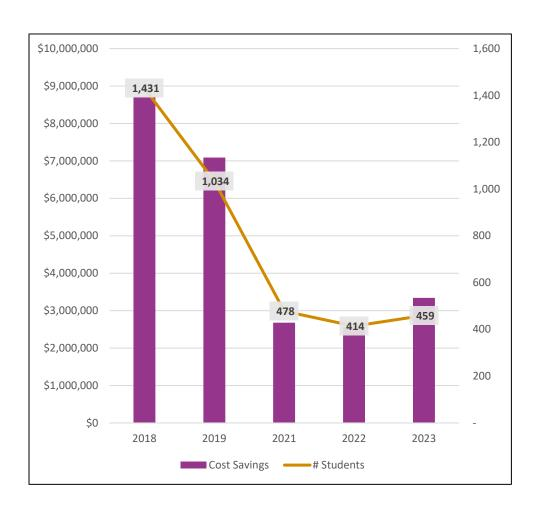
^{*}Data as reported by participating institutions.

DEGREE PROGRAM PARTICIPATION AND TUITION SAVINGS – MINNESOTA RESIDENTS

TOP TEN PROGRAMS OF STUDY (MINNESOTA RESIDENTS)

Degree Program	# of students
Business, Management, Marketing, and Related Support Services	82
Visual and Performing Arts	38
Education	33
Liberal Arts and Sciences, General Studies and Humanities	31
Psychology	28
Health Professions and Related Programs	27
Library Science	24
Architecture and Related Services	23
Engineering	19
Homeland Security, Law Enforcement, Firefighting, and Related Protective Services	17

MSEP ENROLLMENT AND COST SAVING TRENDS (MINNESOTA RESIDENTS)*



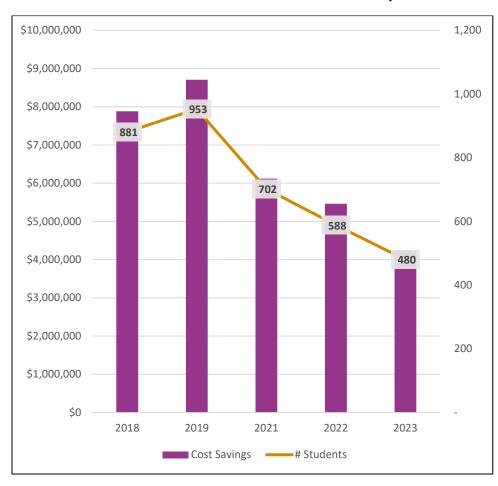
^{*}Data as reported by participating institutions.

DEGREE PROGRAM PARTICIPATION AND TUITION SAVINGS – MISSOURI RESIDENTS

TOP TEN PROGRAMS OF STUDY (MISSOURI RESIDENTS)

Degree Program	# of students
Business, Management, Marketing, and Related Support Services	60
Health Professions and Related Programs	49
Engineering	42
Biological and Biomedical Sciences	33
Education	32
Liberal Arts and Sciences, General Studies and Humanities	30
Visual and Performing Arts	26
Parks, Recreation, Leisure, Fitness, and Kinesiology	19
Psychology	18
Social Sciences	18

MSEP ENROLLMENT AND COST SAVING TRENDS (MISSOURI RESIDENTS)*



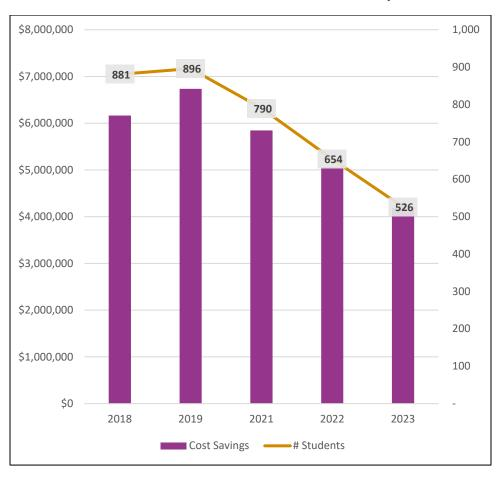
^{*}Data as reported by participating institutions.

DEGREE PROGRAM PARTICIPATION AND TUITION SAVINGS – NEBRASKA RESIDENTS

TOP TEN PROGRAMS OF STUDY (NEBRASKA RESIDENTS)

Degree Program	# of students
Education	94
Business, Management, Marketing, and Related Support Services	65
Agricultural/Animal/Plant/Veterinary Science and Related Fields	61
Psychology	39
Liberal Arts and Sciences, General Studies and Humanities	34
Biological and Biomedical Sciences	34
Health Professions and Related Programs	33
Communication, Journalism, and Related Programs	21
Visual and Performing Arts	20
Engineering	18

MSEP ENROLLMENT AND COST SAVING TRENDS (NEBRASKA RESIDENTS)*



^{*}Data as reported by participating institutions.

DEGREE PROGRAM PARTICIPATION AND TUITION SAVINGS – NORTH DAKOTA RESIDENTS

TOP FIVE PROGRAMS OF STUDY (NORTH DAKOTA RESIDENTS)

Degree Program	# of students
Business, Management, Marketing, and Related Support Services	15
Biological and Biomedical Sciences	10
Health Professions and Related Programs	6
Agricultural/Animal/Plant/Veterinary Science and Related Fields	5
Engineering	5

MSEP ENROLLMENT AND COST SAVING TRENDS (NORTH DAKOTA RESIDENTS)*



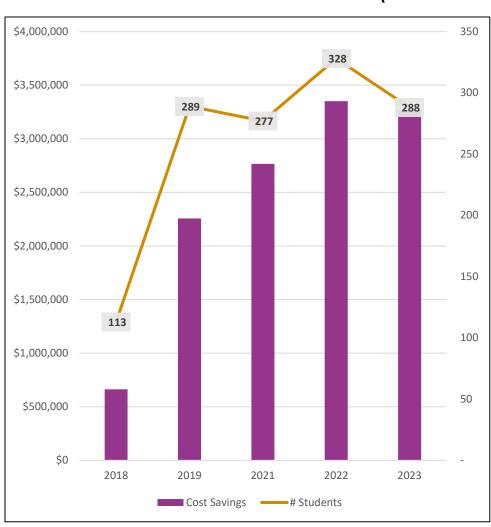
^{*}Data as reported by participating institutions.

DEGREE PROGRAM PARTICIPATION AND TUITION SAVINGS – OHIO RESIDENTS

TOP FIVE PROGRAMS OF STUDY (OHIO RESIDENTS)

Degree Program	# of students
Business, Management, Marketing, and Related Support Services	46
Health Professions and Related Programs	36
Engineering	27
Visual and Performing Arts	22
Biological and Biomedical Sciences	16

MSEP ENROLLMENT AND COST SAVING TRENDS (OHIO RESIDENTS)*



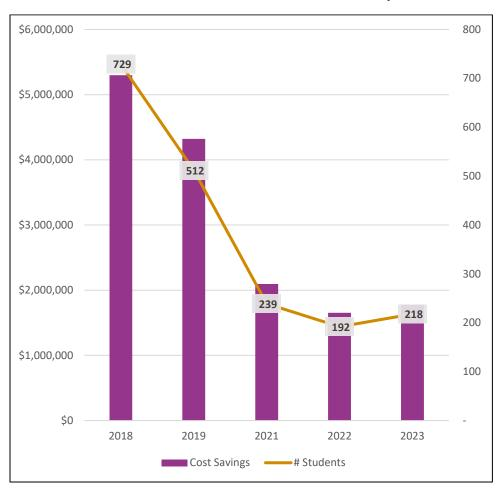
^{*}Data as reported by participating institutions.

DEGREE PROGRAM PARTICIPATION AND TUITION SAVINGS – WISCONSIN RESIDENTS

TOP EIGHT PROGRAMS OF STUDY (WISCONSIN RESIDENTS)

Wisconsin	# of students
Business, Management, Marketing, and Related Support Services	33
Liberal Arts and Sciences, General Studies and Humanities	19
Health Professions and Related Programs	18
Engineering	17
Parks, Recreation, Leisure, Fitness, and Kinesiology	13
Transportation and Materials Moving	13
Communication, Journalism, and Related Programs	12
Psychology	12

MSEP ENROLLMENT AND COST SAVING TRENDS (WISCONSIN RESIDENTS)*



^{*}Data as reported by participating institutions.

NON-DIFFERENTIAL ENROLLMENT STATISTICS*

NON-DIFFERENTIAL ENROLLMENT

by students' home state of residence

STATE	ENROLLMENT FY23
Illinois	121
Indiana	29
Kansas	38
Michigan	19
Minnesota	233
Missouri	37
Nebraska	20
North Dakota	1
Ohio	39
Wisconsin	78

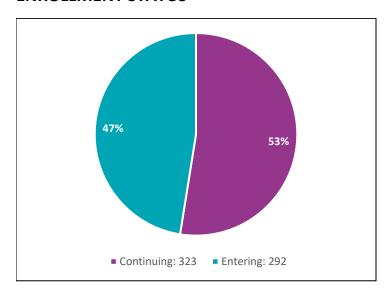
NON-DIFFERENTIAL MIGRATION

STATE	IN MIGRATION	OUT MIGRATION
Illinois	0	121
Indiana	0	29
Kansas	0	38
Michigan	0	19
Minnesota	6	233
Missouri	107	37
Nebraska	0	20
North Dakota	502	1
Ohio	0	39
Wisconsin	0	78

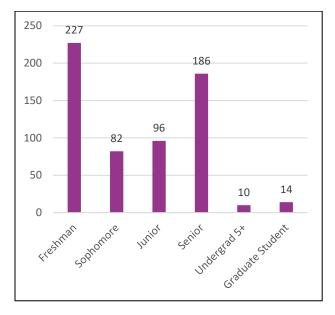
NON-DIFFERENTIAL ENROLLMENT

Overall	615
Community College	75
University	540

NON-DIFFERENTIAL STUDENT ENROLLMENT STATUS



NON-DIFFERENTIAL STUDENT STANDING



^{*}Data as reported by participating institutions.

PARTICIPATING MSEP INSTITUTIONS 2022-23

INDIANA

Ball State University
Indiana State University
Indiana University Fort Wayne
Indiana University Kokomo
Indiana University Northwest
Indiana University – Purdue
University - Columbus
Indiana University - Purdue
University - Indianapolis
Indiana University South Bend
Indiana University Southeast
Purdue University Fort Wayne

KANSAS

Emporia State University Fort Hays State University Kansas State University University of Kansas Wichita State University

MINNESOTA

Minnesota State University -Mankato Minnesota State University -Moorhead St. Cloud University University of Minnesota - Duluth University of Minnesota - Morris

MISSOURI

Columbia College
Metropolitan Community College Kansas City
Missouri Southern State University
Missouri Western State University
Northwest Missouri State
University
St. Louis Community College
Webster University

NEBRASKA

Central Community College University of Nebraska at Kearney University of Nebraska at Omaha Wayne State College

NORTH DAKOTA

Dakota College at Bottineau Dickinson State University Lake Region State College Mayville State University Minot State University University of North Dakota Valley City State University Williston State College

WISCONSIN

University of Wisconsin - Eau Claire
University of Wisconsin - Eau Claire
Barron County
University of Wisconsin - Green Bay
University of Wisconsin - Green Bay
- Manitowoc Campus
University of Wisconsin - Green Bay

- Marinette Campus University of Wisconsin - Green Bay

University of Wisconsin - La Crosse

- Sheboygan Campus

University of Wisconsin Milwaukee
University of Wisconsin - Oshkosh
University of Wisconsin - Oshkosh,
Fond du Lac Campus
University of Wisconsin - Oshkosh,
Fox Cities Campus
University of Wisconsin - Parkside
University of Wisconsin - River Falls
University of Wisconsin - Stevens
Point
University of Wisconsin - Stout
University of Wisconsin -

Whitewater

MIDWEST STUDENT EXCHANGE PROGRAM COUNCIL (MSEP)

Aimee Arnold

Director, Budget and Planning University of Wisconsin System, WI

Stephanie Bernoteit

Deputy Director for Academic Affairs Illinois Board of Higher Education, IL

Sam Christy-Dangermond

Associate Director for Academic Affairs Kansas Board of Regents, KS

Meghan Flores

Manager, State Financial Aid Programs Minnesota Office of Higher Education, MN

Claire Gunwall

Director of Academic Affairs and Workforce Innovation North Dakota University System, ND

Daniel Hurley

CEO

Michigan Association of State Universities, MI

Kadi Lukesh

Office Manager, Budget Coordinator, Bookkeeper Coordinating Commission for Postsecondary Education, NE

Stephanie McCann

Associate Vice Chancellor, Program
Development & Approval
Ohio Department of Higher Education, OH

Ross Miller

Director of State Authorization and Reciprocity Indiana Commission for Higher Education, IN

Brandon Trujillo

Policy Advisor, Policy and Government Relations Wisconsin Technical College System, WI

Leroy Wade

Deputy Commissioner
Missouri Department of Higher Education &
Workforce Development, MO

Brenda Zastoupil

Director of Financial Aid North Dakota University System, ND