

## "Midwest Regional Roundup"

Midwestern Higher Education Commission November 15, 2018 Fargo, North Dakota

## 2018 Economic/Fiscal Context



#### The Economy

- Recovery continuing; indicators still positive
- Real GDP growth in 48 states, but uneven in MW
- Plains states outpacing Lakes states
- Midwest GDP rates (Q1): -0.6% (ND) to 3.1% (SD)
- Low unemployment (Sept.): 2.5% (IA) to 4.6% (OH)

#### The Fiscal Picture

- State budget recovery also continuing 9<sup>th</sup> year
- Revenues mixed; Slower spending growth in FY 19
- Key cost drivers: K-12; Medicaid; Higher Ed
- Fund balances still healthy, especially in Midwest
- Uncertain impact of federal tax changes



## 2018 Session Highlights



#### 2018 Session Highlights

- Relatively strong fiscal condition
- Election year dynamics
- Productive sessions; interesting special sessions

#### 2018 "Top Ten"

- Budget "Bliss" in Illinois
- School Funding (yes, again) in Kansas
- School Safety (OH, WI)
- Pension Reform in Minnesota
- Water Quality (MI, IA, OH)



#### 2018 "Top Ten"

- Workforce Development (IN, MI)
- Payday Lending in Ohio
- Child Welfare in Nebraska
- Institutional Issues in South Dakota
- Lieutenant Governor Shuffle (IA, MN, MO)



#### Select "Other Issues" - 2018

- Tax Cuts (IA, MO, KS)
- Civil Forfeiture (IN)
- Paid Sick Leave (MI)
- Guns (IL, KS)
- Opioids (IN, OH, MN)

#### Select "Other Issues" - 2018

- Health Insurance (IA, WI)
- Capital Budgets (OH)
- Abortion (IN, IA, MO, NE)
- Medical Marijuana (MO, IL)
- Utility Regulation (MO)



## 2018 Election Results

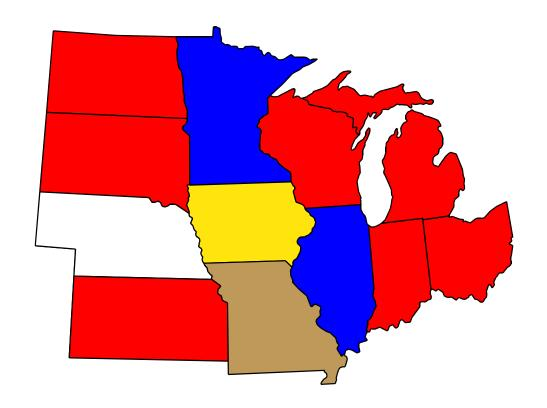


#### 2018 Elections

- Legislative races: 87 of 99 chambers, including all but 2 in Midwest (KS and MN Senates)
- Gubernatorial races: 36 of 50 states, including 9 of 12 in Midwest (all but IN, MO, ND)
- Ballot measures: 155 in 37 states, including 22 in 7
   Midwestern states

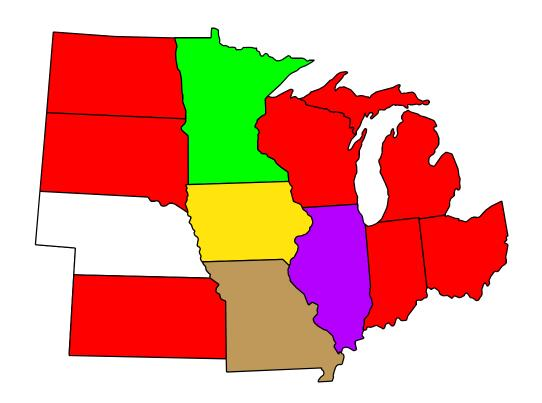


#### Partisan Control in Midwestern States 2014



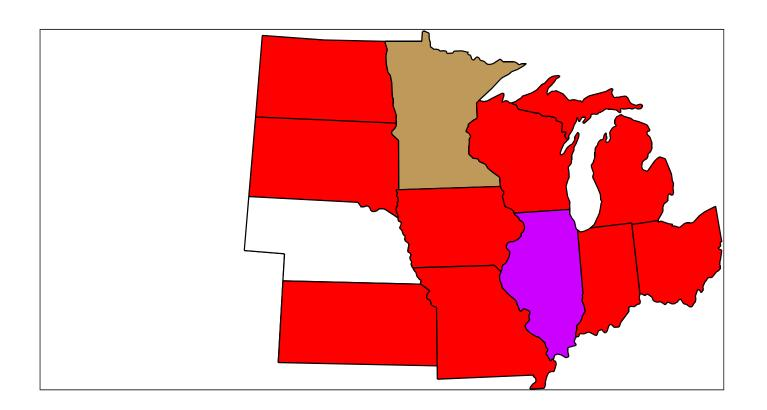


#### Partisan Control in Midwestern States 2015/16



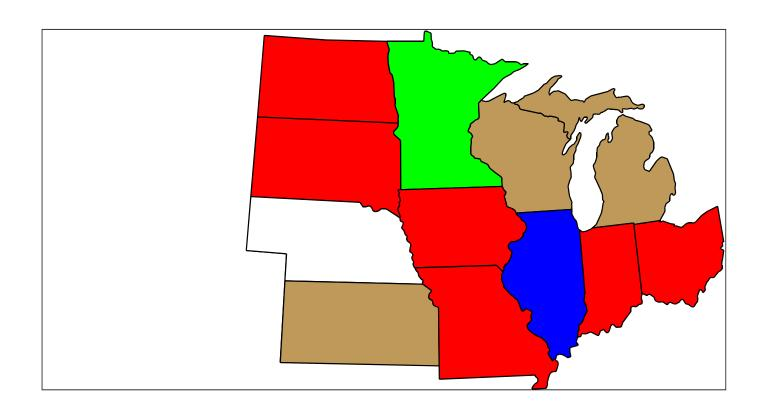


#### Partisan Control in Midwestern States 2017/18





#### Partisan Control in Midwestern States 2019

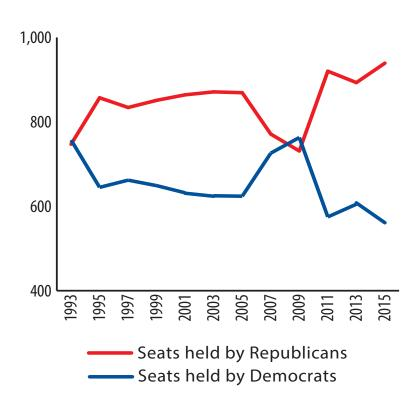




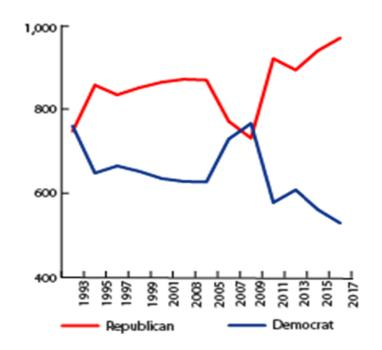
#### 2018 Elections

- D's gained about 50 seats across the region; net gains in 8 of 12 Midwestern states
- Only 1 chamber flipped (MN House) R's still control 19 of 22 partisan chambers and more than 60% of total seats
- Most significant Democratic gains were in gubernatorial races (+4)

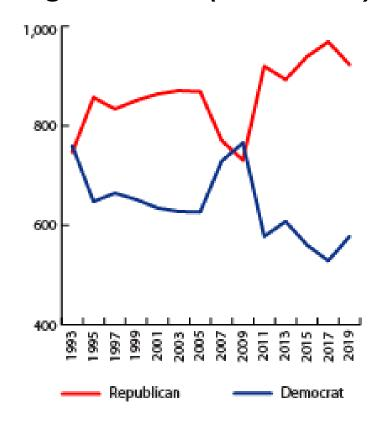
## Partisan Composition of Midwestern State Legislatures (1993-2015)



## Partisan Composition of Midwestern State Legislatures (1993-2017)

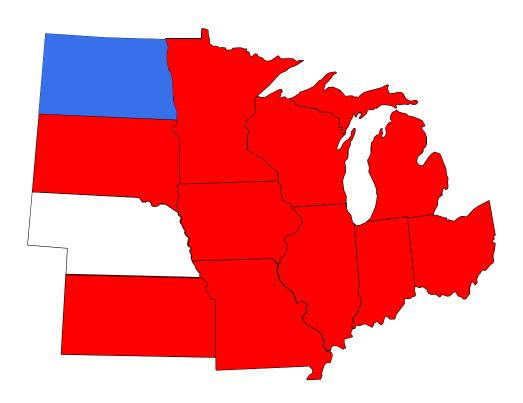


## Partisan Composition of Midwestern State Legislatures (1993-2019)

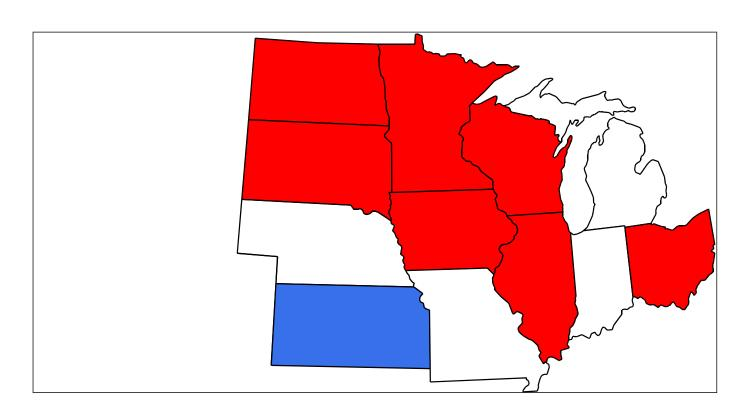




## Partisan Seat Gains in Midwestern State Legislatures (2014 Elections)

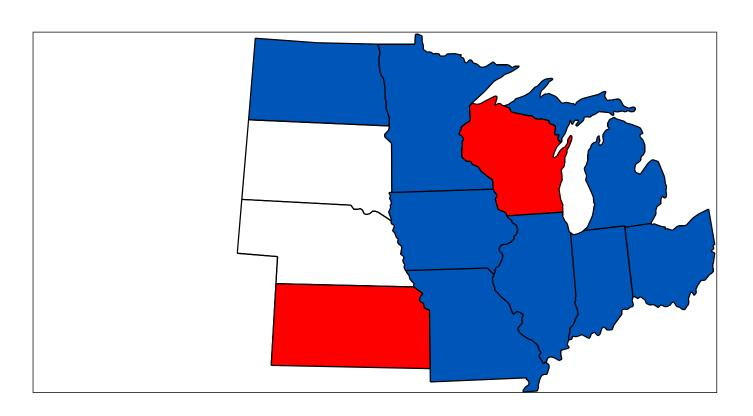


## Partisan Seat Gains in Midwestern State Legislatures (2016 Elections)





## Partisan Seat Gains in Midwestern State Legislatures (2018 Elections)





# 2019 Legislative Session Preview



#### Key Issues – 2019

- School Funding (KS, IN, ND, others)
- Property Tax Reform (NE)
- School Safety (several)
- Opioids
- Mental Health (IA, ND, SD)
- Transportation/Infrastructure (ND, MI)



#### Key Issues – 2019

- Workforce Development (IN, ND)
- State Funding of Local Gov'ts (OH)
- Tribal Taxation (ND)
- Medicaid Managed Care (IA)
- Others: Pensions, Education Reform, Prison Overcrowding, Auto Insurance, Hate Crimes, . . .

#### 74th MLC Annual Meeting









Chicago, Illinois July 21-24, 2019 *Please Join Us!* 

#### "Congratulations, Larry!"







### Thank You, MHEC!

Mike McCabe

Director

CSG Midwestern Office